

Sensors

EasySense

Outboard-Mount for High Bay



Philips EasySense for high bay is an award-winning, DLC-qualified solution for per-fixture control of new light fixtures for industrial high bay applications. It is recognized by the Illumination Engineering Society (IES) for the 2018 Progress Report for combining occupancy sensing, daylight harvesting and task tuning in a single, compact package for easy OEM fixture assembly or installation in the field. EasySense operates with the established Philips Advance Xitanium SR LED Drivers through a simple two-wire connection between sensor and driver, thus eliminating the need for multiple components and auxiliary devices. The result is a cost-effective and easy-to-design-in solution ideal for energy-savings and code-compliance strategies. The intuitive Philips field apps for Android smartphones makes onfiguration and commissioning during and after installation fast and easy.

EasySense includes advanced grouping functionality which enables occupancy sharing and zoning capability. Up to 40 sensors can be operated together in a group, and the group can then be divided into a maximum of 6 zones. With this advanced functionality, the group can be programmed such that a zone comes up to full light level upon motion detection while other zones come up to a lower background light level. This enhances energy savings while still providing lighting in adjacent areas.

A primary benefit of EasySense for high bay is that it does not require gateways, network connections or dashboards. The sensors in the group communicate to each other via Zigbee for simple area-based control. It is an uncomplicated means to achieve energy savings and code compliance for industrial high bay applications while maintaining aesthetics in the space.

Commercial Product Name	Order Code
EasySense Outboard-Mount for High Bay	SNH200

#### **Features**

- Occupancy sensing, daylight harvesting and task tuning in one device
- Occupancy sharing, 40 sensors max per group per, 6 zones max per group
- · Compact size, 2-wire connection
- Operates with Philips Advance Xitanium SR LED drivers and qualified wireless switches
- Configuration of sensor parameters if desired – using NFC or IR via Android-based Philips field apps
- 16.4 to 52.4 foot mounting height; IP65 rated
- DLC-certified network lighting control (NLC) solution

#### **Benefits**

- Combines functionality to reduce need for multiple components
- $\cdot$  No need for gateways or centralized control
- Quick task tuning in the field to optimize light and power levels
- Cost-effective solution for energy-savings and code-compliance strategies
- 5-year limited system warranty with Philips Advance Xitanium LED drivers<sup>1</sup>
- Ease of configuration and commissioning from the floor

#### **Applications**

- Warehouses
- · Assembly areas
- · Cold storage

#### **Product Data**

Ordering Information			
Order Code	SNH200		
Full Product Name	EasySense High Bay Sensor		
Carton Quantity	Individual carton (20 per master case)		
Physical Information			
Overall Dimensions	Refer to drawing		
Housing (Luminaire Hole)	½" threaded nipple for ½" knockout		
Net Weight per Piece	185gm / 6.5oz		
Color	Light gray housing (RAL 7035), translucent cover		
Wiring	(2) 18AWG wires, unpolarized; 60cm length; 8mm strip length		
Electrical Information			
Input Voltage	Powered by SR driver low voltage interface		
Current Consumption	13mA at 15V (average)		
Nominal Power Consumption	200mW (average)		
Standby Power	<1W at fixture level including driver standby power		
Occupancy Sensing			
Туре	Passive infrared (PIR)		
Enable/Disable	Enabled by default		
Occupancy Mode	Auto-on/auto-off; Manual-on/auto-off ; Manual-on / manual-off		
Group Occupancy Sharing	Enabled/disabled		
Group Lighting Behavior	Background level/task level		
Eco-On Level	5% - 100%		
Hold Time	30 seconds - 60 minutes		
Viewing Angle	±30°		
Background Light Level	0% - 100%		
Prolong Time	0 minutes - 150 minutes, or infinite		
Grace Fading	0 seconds - 25 seconds		
Response Time/Fading to Switch On/Off	0.7 seconds		

Continued on next page.

<sup>1.</sup> View limited warranty at http://www.usa.lighting.philips.com/support/support/warranty.

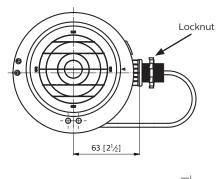
#### **Product Data (continued)**

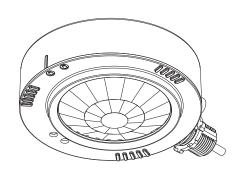
Daylight Sensing	
Enable/Disable	Disabled by default
Auto-Calibration	Upon power-up; disabled when daylight sensing is disabled
Viewing Angle	+/- 10°
Minimum Dim Level	Background level or minimum dim level programmed in driver, whichever is higher; Lighting will not shut off
Task Tuning	
Full Light Setting	5% - 100%
Environment & Approbation	
Operating Ambient Temperature Range	-30°C to +65°C
Ingress Rating	Tested for compliance to IP65 by Dekra
Operating Humidity	20% to 85% relative humidity, non-condensing
Storage Temperature	-30°C to +85°C
Max Case Temperature (Tcase)	+65°C
Agency Approbations	UL 916; CSA C22.2 No. 205; FCC ID: 2AF2N-SNH200, IC: 20659-SNH200
Warranty	5 years
Digital Interface	Xitanium SR
Other	
Wireless Protocol	Zigbee, IEEE 802.15.4
Encryption	AES-128
No. Drivers per Sensor	4 max. (SR drivers only)
Max Distance Switch-to-First Sensor	50ft/15m line-of-site
Max Distance Sensor-to-Sensor	50ft/15m line-of-sight
No. Sensors per Group	40 max.
No. of Zones per Group	6 max.
No. Sensors per Zone	40 max.
No. Switches per Group/Sensor	5 max.
Mounting Height	16.4 to 52.4ft / 5m to 15m
Field Configuration	via NFC or IR, parameters set via Philips field apps; Configuration via IR requires a specific IR dongle from Philips, part number 9290 016 78906

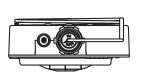
#### **Compatible LED Drivers**

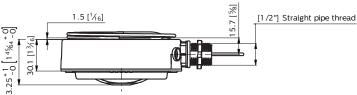
Driver Model Number	Description
XI040C110V054VPT1	Xitanium 40W 0.1-1.1A 27-54V 120-277V SR
XI075C200V054VPT1	Xitanium 75W 0.1-2.0A 27-54V 120-277V SR
XI075C070V118VSY1/2	Xitanium 75W 0.07-0.70A 43-118V 120-277V SR with AUX
XI075C105V079VSY1/2	Xitanium 75W 0.105-1.05A 32-79V 120-277V SR with AUX
XI095C275V054VPF1	Xitanium 95W 0.03-2.75A 27-54V 120-277V SR
XI095C275V054VSF1	Xitanium 95W 0.03-2.75A 27-54V 120-277V SR with AUX
XI150C070V235VSF1	Xitanium 150W 0.07-0.70A 78-235V 120-277V SR with AUX
XI150C105V157VSF1	Xitanium 150W 0.105-1.05A 44-157V 120-277V SR with AUX
XI180C090V285VSF1	Xitanium 180W 0.10-0.90A 100-285V 120-277V SR with AUX
XI180C125V210VSF1	Xitanium 180W 0.10-1.25A 70-210V 120-277V SR with AUX
XI180C180V144VSF1	Xitanium 180W 0.10-1.80A 50-144V 120-277V SR with AUX

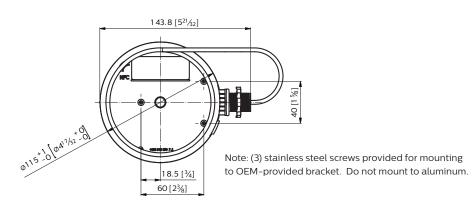
#### Sensor Dimensions, mm [in]

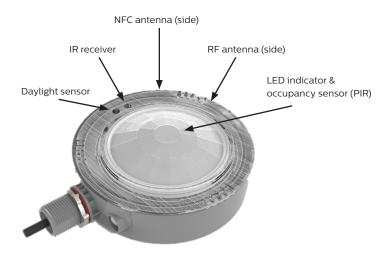




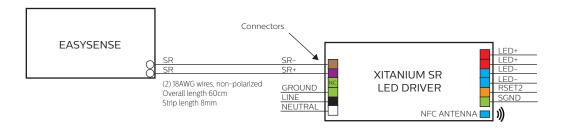








#### **Wiring Diagram**



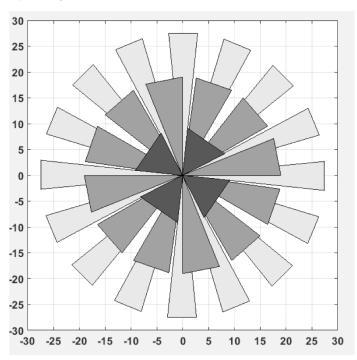


**Note:** Above depicts connecting wires from sensor to Xitanium SR drivers that include connectors. For connection to Xitanium SR drivers that include leads, use wirenuts suitable for 18AWG solid wire.

#### **Occupancy Sensing**

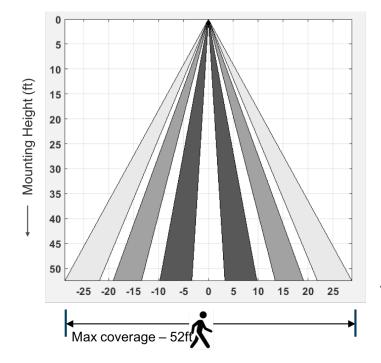
Based on 16m mounting height

#### Top coverage



Distance from Center (ft)

#### Side coverage

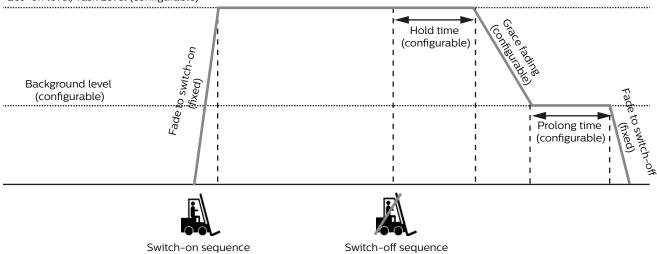




#### **Occupancy Sensing (continued)**

Full-On Sequence (Default) Eco-On Level = Task Level

Eco-on level/Task Level (configurable)



#### Partial-On Sequence (Configurable) Eco-On Level < Task Level

Task level (configurable)

Eco-on level (configurable)

Background level (configurable)

Manual dim-up command command command command

Switch-off sequence

Switch-on sequence

#### **Daylight sensor**

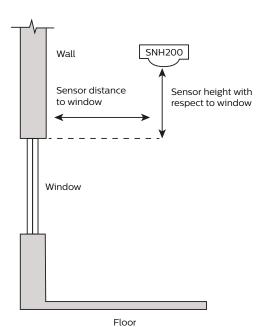
The light sensor measures the total amount of light with an opening angle of 10 degrees whereas the PIR has an angle of 30 degrees, all calculated from normal

The following aspects should be observed during installation:

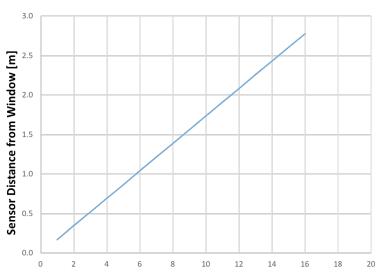
- · Minimum distance from the window ( see graph below)
- Prevent light reflections from outside entering the sensor (for example sunlight reflection on a car bonnet) as this will lead to incorrect light regulation.

As a guideline the formula  $0.174 \times H$  can be used to calculate the minimum distance between the window and sensor whereby H is the height from the bottom of the window to the ceiling.

#### Photosensor spatial response

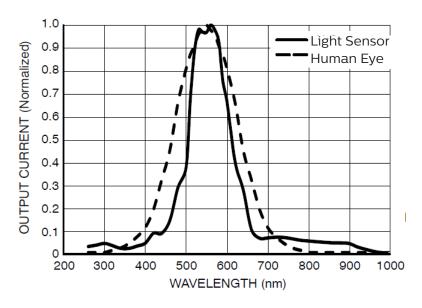


#### Minimum distance versus mounting height



Sensor Mounting Height with Respect to Window [m]

#### Photosensor spectral response



#### Philips Field Apps: EasySense NFC and EasySense IR





#### **Default Factory Settings**

Occupancy Detection	Auto-on, Enabled
Daylight-Based Control	Auto-on, Disabled
LED Indicator	Enabled
Occupancy Mode	Auto-on/off
Occupancy Detection Sensitivity	High
Group Occupancy Sharing	Enabled
Group Lighting Behavior	Background level
Field Task Tuning	100%
Eco-On Level	100%
Background Light Level	20%
Hold Time	15 minutes
Prolong Time	15 minutes
Grace Fading	10 seconds
Fade to Switch-On	0.7 seconds
Fade to Switch-Off	0.7 seconds

Note: Use of IR requires a speci c IR dongle from Philips to configure and group from oor level (order dongle part number 9290 016 78906).

EasySense parameters can be con gured via Philips field apps available for Android phones. Two options are available:

- EasySense NFC This app allows con guring EasySense parameters only when you can physically access the sensor with a smartphone.
- EasySense Industry IR This app allows con guring EasySense paramters plus enables grouping to a wireless switch, which can be done with an Android phone and a specific IR dongle from Philips.

You must rst register for Philips eld apps to receive a username and password, then download Philips field apps from the Google Play Store. Refer to www.philips. com/easysense for details, including applicable Android phones and user manuals.

FCC and IC Statement This device complies with part 15 of the FCC rules for the United States and Industry Canada (IC) license-exempt RSS standard(s). Operation is subject to the following two conditions: (1) This device may not cause harmful interference, and (2) this device must accept any interference received, including interference that may cause undesired operation. Any changes or modi cations not expressly approved by Philips could void the user's authority to operate this equipment. This product is intended for commercial use only.

This equipment should be installed and operated with a minimum distance of 20cm between the radiator and your body.

Déclaration De Conformité À La Fcc/Ic Ce dispositif est conforme à la partie 15 des règles de la Federal Communications Commission (FCC) des États-Unis et d'Industrie Canada (IC) exempts de licence RSS norme(s). Son fonctionnement est assujetti aux deux conditions suivantes : (1) Ce dispositif ne doit pas provoquer de brouillage préjudiciable, et (2) il doit accepter tout brouillage reçu, y compris le brouillage pouvant entraîner un mauvais fonctionnement. Tous les changements ou modi cations non expressément approuvés par Philips, sont susceptibles d'annuler le droit de l'utilisateur à se servir de cet équipement. Ce produit est exclusivement destiné à un usage commercial.

Cet équipement doit être installé et utilisé avec une distance minimale de 20 cm entre le radiateur et votre corps.



IR Dongle part number 9290 016 78906. Required for grouping and configuring from floor level.

#### **Compatible Wireless Switches**

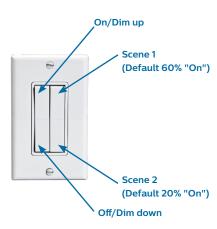
Manufacturer	Model	Style
Illumra	ZBT-S1AWH	Single Rocker Self Powered
	ZBT-S2AWH	Dual Rocker Self Powered
Magnum Energy Solutions	MZ-SW1	Single Rocker Self Powered
	MZ-SW2	Dual Rocker Self Powered
	MZ-ASW1	Single Rocker Self Powered
	MZ-ASW2	Dual Rocker Self Powered
	MZ-ESRP	Single Rocker Self Powered
	MZ-EDRP	Dual Rocker Self Powered

- · Max no. sensors per switch: 40
- · Manufacturers links to product information:
  - o Illumra (www.illumra.com/easysense)
  - Magnum Energy Solutions
     (www.magnumenergysolutions.com/products)

## Single-Rocker Functions (typical switch shown)



## Dual-Rocker Functions (typical switch shown)



© 2019 Signify Holding. All rights reserved. The information provided herein is subject to change, without notice. Signify does not give any representation or warranty as to the accuracy or completeness of the information included herein and shall not be liable for any action in reliance thereon. The information presented in this document is not intended as any commercial offer and does not form part of any quotation or contract, unless otherwise agreed by Signify. If Philips branded products add: Philips and the Philips Shield Emblem are registered trademarks of Koninklijke Philips N.V. All other trademarks are owned by Signify Holding or their respective owners.



Signify North America Corporation 10275 W. Higgins Road, Rosemont IL 60018 Tel: 800-322-2086 Fax: 888-423-1882 Customer/Technical Service: 800-372-3331 OEM Support: 866-915-5886

Signify Canada Ltd. 281 Hillmount Rd, Markham, ON, Canada L6C 2S3 Tel. 800-668-9008